ESF / ESF Reporting / HEER - 090191313 - Year Two - Page 19 - Review

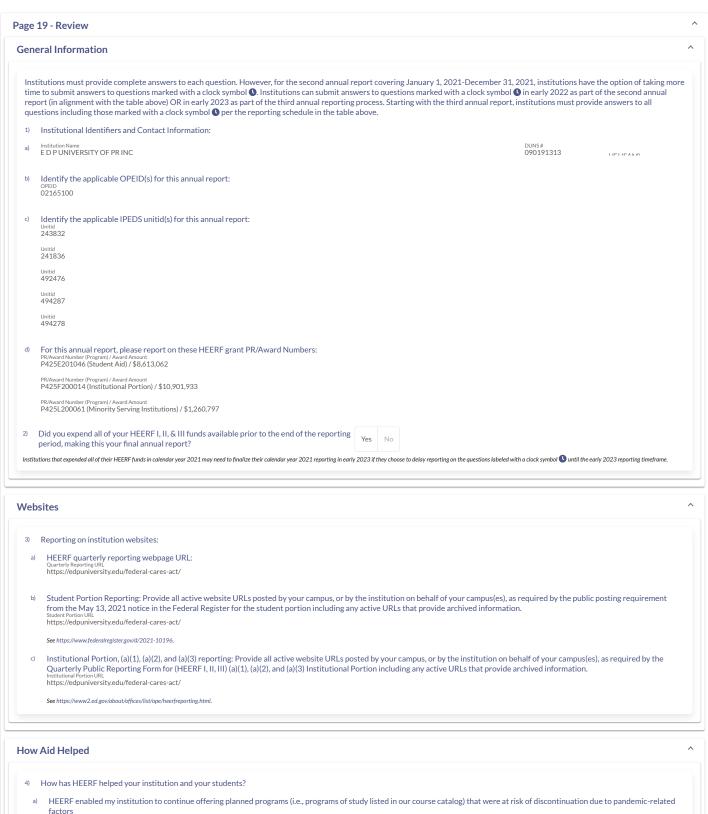
#### HEER

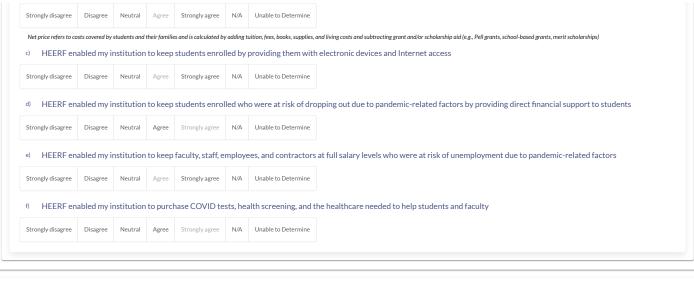
### Recipient Reporting Data Collection - Year Two


Strongly disagree Disagree Neutral Agree Strongly agree N/A Unable to Determine

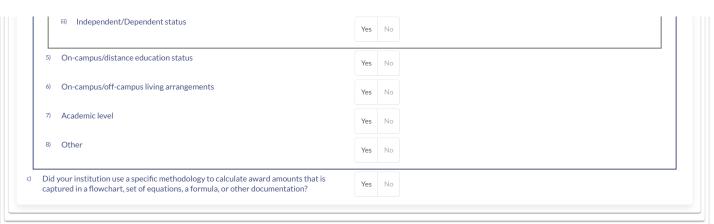
b) HEERF enabled my institution to keep student net prices similar to pre-pandemic levels

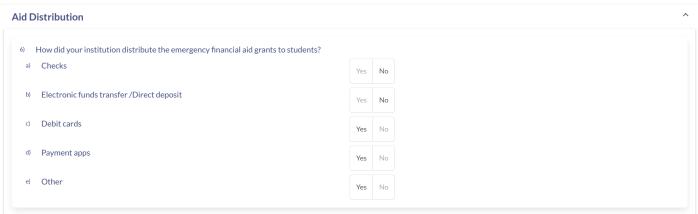
Submitted: ygonzalez@edpuniversity.edu - 5/5/2022, 2:49:23 PM











#### **Emergency Grants - Guidance** Did your institution provide any instructions, directions, or guidance to students (e.g., FAQs) about the emergency financial aid grants upon disbursement? $Upload\ PDF/MS\ Word\ document\ instructions, directions, or\ guidance.\ Include\ screenshots\ of\ relevant\ websites$ The grantee has uploaded 5 file(s) in response to this question. Size Last Modified comunicacion est. ley cares-msis update award 21-22 enmendado.pdf 180.8 KB 5/3/2022, 7:05:29 PM comunicacion estudiantes msis 2021-2022.pdf 182.2 KB 5/3/2022, 7:05:29 PM 144.1 KB 4/29/2022, 12:52:30 PM higher education emergency relief fund ii-crrsaa plan version esp.pdf higher education emergency relief fund iii-arp plan version esp.pdf 146.7 KB 4/29/2022, 12:52:30 PM 4/29/2022, 12:52:34 PM higher education emergency relief fund- ley cares plan version esp.pdf 143.9 KB

# **Emergency Grants - Counts, Student, and Institution Funds**

- 8) What percentage of students received emergency grants and how much did students receive in emergency grants by fund type and student type?

  Note: In early 2022, for the second annual report covering January 1, 2021-December 31, 2021, institutions have the option of taking more time to submit answers to questions marked with a clock symbol \( \mathbb{O}\) in early 2022 as part of the second annual report (in alignment with the reporting schedule at the beginning of this data collection form) OR in early 2023 along with reporting the third annual report
- a) Complete the following table:
  When IPEDS definitions apply (categories labeled with "(IPEDS categories)" in the form), use the same category for each student that is used to report to IPEDS. For the second and third annual HEERF reports (reporting on calendar years 2021 and 2022 in early 2022 and early 2023 respectively), if a student is not reported to IPEDS. for example because they are not enrolled for credit in courses that could lead to an award, then report that student under "Students not categorized in IPEDS." In the fourth, and fifth annual HEERF reports "Students not categorized in IPEDS" will no longer be an option in the form and institutions will need to track all of their students (regardless of if they would be included in IPEDS enrollment counts) and categorize them using the IPEDS classification methodology

Emergency Financial Aid Grants Awarded to Students: Report only disbursements related to Emergency Financial Aid Grants including using those grants to satisfy outstanding accounts. Any disbursements unrelated to Emergency Financial Aid Grants should not be included in the reported expenditures

	Undergraduate <sub>6</sub> full-time <sub>7</sub> Pell grant recipients <sub>8</sub>	Undergraduate <sub>6</sub> full-time <sub>7</sub> Non- Pell grant recipients <sub>9</sub>	Undergraduate <sub>6</sub> part-time Pell grant recipients	Undergraduate <sub>6</sub> part-time Non- Pell grant recipients	Graduate full- time recipients	Graduate part- time recipients	Total
Number of Students How many students were enrolled? (unduplicated count for the reporting period)	Number	Number	Number	Number	Number	Number	Total
	1,221	569	1,147	1,073	181	43	4,234

	Undergraduate <sub>6</sub> full-time <sub>7</sub> Pell grant recipients <sub>8</sub>	Undergraduate <sub>6</sub> full-time <sub>7</sub> Non- Pell grant recipients <sub>9</sub>	Undergraduate <sub>6</sub> part-time Pell grant recipients	Undergraduate <sub>6</sub> part-time Non- Pell grant recipients	Graduate full- time recipients	Graduate part- time recipients	Total
Number of HEERF Student Recipients - Emergency Grants to Students (unduplicated) How many students received HEERF emergency financial aid grants? (unduplicated across all HEERF sections)	Number	Number	Number	Number	Number	Number	Total
	976	287	897	521	105	28	2,814
HEERF (a)(1) Student Aid Portion Amount Disbursed What was the amount disbursed directly to students as Emergency Financial Aid Grants?	Amount	Amount	Amount	Amount	Amount	Amount	Total
	\$ 2,115,000	\$ 484,400	\$ 2,136,300	\$ 995,100	\$ 218,800	\$ 69,000	\$6,018,600.00
HEERF (a)(1) Student Aid Portion Amount Disbursed What was the amount of Emergency Financial Aid Grants applied to satisfy student's outstanding account balance upon receiving affirmative written consent from students to do so?  If funds were not used for this purpose, report \$0. Include only amounts that benefited students who directly received Emergency Financial Aid Grants.	Amount \$ 38,598.5	Amount \$ 10,279	Amount \$ 37,102	Amount \$ 33,268	Amount \$ 4,500	Amount \$ 3,000	Total \$126,747.50
HEERF (a)(1) Institutional Portion Amount Disbursed What was the amount disbursed directly to students as Emergency Financial Aid Grants?	Amount	Amount	Amount	Amount	Amount	Amount	Total
	\$ 503,700	\$ 325,800	\$ 423,800	\$ 347,100	\$ 65,900	\$ 13,100	\$1,679,400.00
HEERF (a)(1) Institutional Portion Amount Disbursed What was the amount of Emergency Financial Aid Grants applied to satisfy student's outstanding account balances? If funds were not used for this purpose, report \$0. Include only amounts that benefited students who directly received Emergency Financial Aid Grants.	Amount \$ 31,242.5	Amount \$ 41,700	Amount \$ 36,455.50	Amount \$ 71,040	Amount \$ 3,574	Amount \$ 0	Total \$184,012.00

 $<sup>^6 \</sup>text{For students}$  in both undergraduate and graduate categories, classify as a graduate student.

## Emergency Grants - (a)(2), (a)(3), and (a)(4) Funds

- What percentage of students received emergency grants and how much did students receive in emergency grants by fund type and student type?

  Note: In early 2022, for the second annual report covering January 1, 2021-December 31, 2021, institutions have the option of taking more time to submit answers to questions marked with a clock symbol . Institutions can submit answers to questions marked with a clock symbol in early 2022 as part of the second annual report (in alignment with the reporting schedule at the beginning of this data collection form) OR in early 2023 along with reporting the third annual report
- a) Complete the following table:
  When IPEDS definitions apply (categories labeled with "(IPEDS categories)" in the form), use the same category for each student that is used to report to IPEDS. For the second and third annual HEERF reports (reporting on calendar years 2021 and 2022 in early 2022 and early 2023 respectively), if a student is not creported to IPEDS, for example because they are not enrolled for credit in courses that could lead to an award, then report that student under "Students not categorized in IPEDS." In the fourth, and fifth annual HEERF reports "Students not categorized in IPEDS" will no longer be an option in the form and institutions will need to track all of their students (regardless of if they would be included in IPEDS enrollment counts) and categorize them using the IPEDS classification methodolosy

Emergency Financial Aid Grants Awarded to Students: Report only disbursements related to Emergency Financial Aid Grants including using those grants to satisfy outstanding accounts. Any disbursements unrelated to Emergency Financial Aid Grants should not be included in the reported expenditures

	Undergraduate <sub>6</sub> full-time <sub>7</sub> Pell grant recipients <sub>8</sub>	Undergraduate <sub>6</sub> full-time <sub>7</sub> Non- Pell grant recipients <sub>9</sub>	Undergraduate <sub>6</sub> part-time Pell grant recipients	Undergraduate <sub>6</sub> part-time Non- Pell grant recipients	Graduate full- time recipients	Graduate part- time recipients	Total
HEERF (a)(2) Amount Disbursed (HBCUs, TCCUs, MSIs, and SIP) What was the amount disbursed directly to students as Emergency Financial Aid Grants?  If funds were not used for this purpose, report \$0.	Amount	Amount	Amount	Amount	Amount	Amount	Total
	\$ 520,100	\$ 38,100	\$ 373,800	\$ 76,100	\$ 146,500	\$ 44,400	\$1,199,000.00
HEERF (a)(2) Amount Disbursed (HBCUs, TCCUs, MSIs, and SIP) What was the amount of Emergency Financial Aid Grants applied to satisfy student's outstanding account balances? If funds were not used for this purpose, report \$0. Include only amounts that benefited students who directly received Emergency Financial Aid Grants.	Amount	Amount	Amount	Amount	Amount	Amount	Total
	\$ 3,500	\$ 500	\$ 2,500	\$ 1,000	\$ 4,200	\$ 472	\$12,172.00

 $<sup>^6 \</sup>text{For students in both undergraduate and graduate categories, classify as a graduate student.}$ 

 $<sup>^{7}\</sup>mbox{For students}$  who had multiple enrollment intensities, classify as full-time.

<sup>&</sup>lt;sup>8</sup>Designate the student as a Pell grant recipient if the student was a Pell grant recipient at any time within the applicable reporting period.

<sup>&</sup>lt;sup>9</sup>Includes non-FAFSA filers.

<sup>&</sup>lt;sup>7</sup>For students who had multiple enrollment intensities, classify as full-time.

<sup>&</sup>lt;sup>8</sup>Designate the student as a Pell grant recipient if the student was a Pell grant recipient at any time within the applicable reporting period.

<sup>&</sup>lt;sup>9</sup>Includes non-FAFSA filers.

## **Emergency Grants - Title IV**

- What percentage of students received emergency grants and how much did students receive in emergency grants by fund type and student type?

  Note: In early 2022, for the second annual report covering January 1, 2021-December 31, 2021, institutions have the option of taking more time to submit answers to questions marked with a clock symbol (). Institutions can submit answers to questions marked with a clock symbol () in early 2022 as part of the second annual report (in alignment with the reporting schedule at the beginning of this data collection form) OR in early 2023 along with reporting the third annual report
- Among the students enrolled in your institution, how many were NOT Title IV eligible throughout their enrollment during the reporting period?

  Enrolled Students Not Eligible
  7.62
  7.62

Based on the Department's Final Regulations issued on May 14, 2021 (86 FR 26608, available at https://www.federalregister.gov/d/2021-10190), students are not required to be eligible for Title IV student financial aid in order to receive HEERF emergency financial aid grants. Title IV eligibility for this question is based on the number of students for whom the institution has received an Institutional Student Information Record (ISIR) plus the number of students who completed any alternative form developed by the institution. In reporting these data, students should be classified as Title IV eligible if they were determined to be Title IV eligible at any point during the reporting period.

- The percentage of students enrolled in your institution who were NOT Title IV eligible throughout their enrollment during the reporting period is Percentage of Enrolled Students Not Eligible 18.02%
- Among students who received emergency financial aid grants, how many were NOT Title IV eligible throughout their enrollment during the reporting period? Students Not Eligible Who Received Grants 168
- 1) The percentage of students who received emergency financial aid grants who were not Title IV eligible throughout their enrollment during the reporting period is Percentage of Students Not Eligible Who Received Grants 5 9 79%

#### **Emergency Grants - Race/Ethnicity**

- 8) What percentage of students received emergency grants and how much did students receive in emergency grants by fund type and student type?

  Note: In early 2022, for the second annual report covering January 1, 2021-December 31, 2021, institutions have the option of taking more time to submit answers to questions marked with a clock symbol (). Institutions can submit answers to questions marked with a clock symbol () in early 2022 as part of the second annual report (in alignment with the reporting schedule at the beginning of this data collection form) OR in early 2023 along with reporting the third annual report
- What number of students were enrolled, what number received emergency grants, and how much grant aid did the students receive by IPEDS race/ethnicity categories?

Race/Ethnicity (IPEDS categories)	Enrolled student count (unduplicated)	Number of students who received at least one Emergency Financial Aid Grant (unduplicated)	What was the total amount of Emergency Financial Aid Grants disbursed to students through all HEERF funds?	Average HEERF Amount Awarded
American Indian or Alaska Native	Count 0	Number O	Amount \$ 0	Amount
Asian	Count 0	Number 0	Amount \$ 0	Amount
Black or African American	Count 0	Number O	Amount \$ 0	Amount
Hispanic/Latino	Count 4,234	Number 3,341	Amount \$ 7,817,900	Amount \$2,339.99
Native Hawaiian or Other Pacific Islander	Count 0	Number O	Amount \$ 0	Amount
White	Count O	Number O	Amount \$ 0	Amount
Two or more races	Count 0	Number O	Amount \$ 0	Amount
Race/ethnicity unknown	Count 0	Number O	Amount \$ 0	Amount
Nonresident alien	Count 0	Number 0	Amount \$ 0	Amount
Students not categorized in IPEDS	Count 0	Number 0	Amount \$ 0	Amount

#### **Emergency Grants - Gender and Age**

- 8) What percentage of students received emergency grants and how much did students receive in emergency grants by fund type and student type?

  Note: In early 2022, for the second annual report covering January 1, 2021-December 31, 2021, institutions have the option of taking more time to submit answers to questions marked with a clock symbol \( \begin{array}{c} \) in early 2022 as part of the second annual report (in alignment with the reporting schedule at the beginning of this data collection form) OR in early 2023 along with reporting the third annual report
- What number of students were enrolled, what number received emergency grants, and how much grant aid did the students receive by IPEDS gender categories?

Gender/Age (IPEDS categories)	(unduplicated)	Financial Aid Grant (unduplicated)	grants disbursed to students through all HEERF funds?	Awarded
Gender/Age (IPEDS categories)	Enrolled student count (unduplicated)	Number of students who received at least one Emergency Financial Aid Grant (unduplicated)	What was the total amount of grants disbursed to students through all HEERF funds?	Average HEERF Amount Awarded
Men	Count 1,276	Number 983	Amount \$ 2,574,000	Amount \$2,618.51
Vomen	Count 2,958	Number 2,358	Amount \$ 6,323,000	Amount \$2,681.51
Students not categorized in IPEDS	Count O	Number 0	Amount \$ 0	Amount
f) What number of students were enrolled, what nu Institutions should follow IPEDS Fall enrollment guidelines (https://nces.ec trimester, quarter, or 4-1-4) report Fall enrollment as of the institution's off Fall enrollment as students enrolled any time during the period August 1 and	l.gov/ipeds/use-the-data/survey-components/8, icial fall reporting date or October 15. Institutio	fall-enrollment ) for when to capture a student's a	ge. For example, institutions operating on a tra	ditional academic year calendar (semeste
Ages 25 and older	Count 3,065	Number 2,393	Amount \$ 6,015,700	Amount \$2,513.87
Ages 24 and younger	Count 1,169	Number 948	Amount \$ 2,881,300	Amount \$3,039.35
			Amount	

tional Expenditures				
nstitutional expenditures				
Has your institution designated HEERF program objective in future calendar years (for example, c academic programs, residential programs, future	peration and maintenance of plant,	Yes No		
If no, are HEERF program funds being reserved	for use as needed?	Yes No		
Provide the total amount of HEERF funds expend	ded during the reporting period on each	of the following catego	ies:	
Providing additional Emergency Financial Aid C	Grants to students.			
Amount in (a)(1) institutional dollars $$1,679,400.00$	Amount in (a)(2) dollars, if applicable \$1,199,000.00		Amount in (a)(3) dollars, if applicable $0.00$	
Explanatory Notes				
Using Emergency Financial Aid Grants to cover	student outstanding account balances	for costs such as debt fo	giveness, room, board, tuition, or fees.	
Amount in (a)(1) institutional dollars \$184,012.00	Amount in (a)(2) dollars, if applicable $\$12,172.00$		Amount in (a)(3) dollars, if applicable $\$0.00$	
Explanatory Notes				
Indirect cost recovery/facilities and administrat	tive costs charged on the grants.			
Amount in (a)(1) institutional dollars \$ 0	Amount in (a)(2) dollars, if applicable \$ 0		Amount in (a)(3) dollars, if applicable $\ 0$	
Explanatory Notes				
Covering the cost of providing additional techn	ology hardware to students, such as lap	tops or tablets, or cover	ng the added cost of technology fees.	
Amount in (a)(1) institutional dollars $\ \ \ \ \ \ \ \ \ \ \ \ \ \ \ \ \ \ \$	Amount in (a)(2) dollars, if applicable $\$\ 0$		Amount in (a)(3) dollars, if applicable $\$$ O	
Explanatory Notes				
Providing or subsidizing the costs of high-speed	Linternet to students or faculty to trans	ition to an online enviro	nment	
Amount in (a)(1) institutional dollars \$56,912	Amount in (a)(2) dollars, if applicable	ICION LO AN ONNINE ENVIRO	Amount in (a)(3) dollars, if applicable \$ 0	

Amount in (a)(1) institutional dollars  Amount in (a)(2) dollars, if applicable  Explanatory Notes  Explanatory Notes  Costs related to operating additional class sections to enable social distancing, such as those for hirring more instructors and increasing campus hours of operations mount in (a)(1) institutional dollars  Amount in (a)(1) institutional dollars  Amount in (a)(2) dollars, if applicable  Explanatory Notes  Explanatory Notes  Explanatory Notes  Compute safety and operations.  Columbig costs or expresse related to the disinfecting and cleaning of dorms and other campus feedlikies, purchases of personal protective equipment (PPE), purchases of denning supplies, adding personal to increase the frequency of configuration of feedlikes to premise leaded distancing, etc.  Amount in (a)(2) dollars, if applicable  Supplies For DESINFECTING, PERSONAL PROTECTIVE AND OTHER  Configurations where the computer of cold institutional dollars  Amount in (a)(2) dollars, if applicable  Configurations where the computer of cold institutional dollars  Amount in (a)(2) dollars, if applicable  Configurations where  Amount in (a)(2) dollars, if applicable  Amount in (a)(2) dollars, if applicable  Configurations where  Amount in (a)(2) dollars, if applicable  Configurations where  Amount in (a)(2) dollars, if applicable  Amount in (a)(3) dollars, if applicable  Amount in (a)(4) dollars, if applicable	ancing.
aying for hotels or other off-campus housing for students who need to be isolated; paying travel expenses for students who need to leave campus early due to confections or campus interruptions.  Amount in (ACT) didners, if applicable  Explanatory Notes  Lipidination of didners if applicable in (ACT) didners, if appli	ancing.
Explanatory Notes  Designatory Notes  Explanatory Notes  Solution in (ACII) additor, if applicable on the (ACII) additor, if applicable o	
Subsidizing food service to reduce density in eating facilities, to provide pre-packaged meals, or to add hours to food service operations to accommodate social distances in [a](1) institutional delaturs. If applicable \$0.0000 \$0.0000 \$0.0000 \$0.0000 \$0.0000 \$0.0000 \$0.0000 \$0.0000 \$0.0000 \$0.0000 \$0.0	
Account in (a)(1) institutional dollars of 0 and in (a)(2) dollars, if applicable \$0 and increasing campus hours of operations contain (a)(1) institutional dollars of operations additional class sections to enable social distancing, such as those for hirring more instructors and increasing campus hours of operations more in (a)(1) institutional dollars of 0 and increasing campus hours of operations are in (a)(1) institutional dollars of 0 and increasing campus hours of operations are in (a)(1) institutional dollars of 0 and increasing campus hours of operations are operations. Account in (a)(1) dollars, if applicable of 0 and other compute final littles, purchases of personal protective equipment (PPE), purchases of cleaning supplies, adding personal to increase the frequency of configuration of for littles to promote social distancing, etc.  Account in (a)(1) dollars, if applicable of 0 and other compute final littles, purchases of personal protective equipment (PPE), purchases of cleaning supplies, adding personal to increase the frequency of configuration of for littles to promote social distancing, etc.  Account in (a)(2) dollars, if applicable of 0 and other compute final littles, purchases of personal protective equipment (PPE), purchases of cleaning supplies, adding personal to increase the frequency of configuration of for littles to promote social distancing, etc.  Account in (a)(2) dollars, if applicable of 0 and other in (a)(3) dollars, if applicable of 0 and other in (a)(3) dollars, if applicable of 0 and other in (a)(3) dollars, if applicable of 0 and other in (a)(3) dollars, if applicable of 0 and other in (a)(3) dollars, if applicable of 0 and other in (a)(3) dollars, if applicable of 0 and other in (a)(3) dollars, if applicable of 0 and other in (a)(3) dollars, if applicable of 0 and other in (a)(3) dollars, if applicable of 0 and other in (a)(3) dollars, if applicable of 0 and other in (a)(3) dollars, if applicable of 0 and other in (a)(3) dollars, if applicable of 0 and other in (a)(3) dollars	
Amount in (a)(1) institutional dollars  Amount in (a)(2) dollars, if applicable  Explanatory Notes  Explanat	
Costs related to operating additional class sections to enable social distancing, such as those for hiring more instructors and increasing campus hours of operations mount in (a)(1) institutional dollars  Amount in (a)(2) dollars, if applicable  Explanatory Notes  Explanatory Notes  Explanatory Notes  Amount in (a)(2) dollars, if applicable and operations.  Cluding costs or expense related to the disinfecting and cleaning of dorms and other campus facilities, purchases of personal protective equipment (PPE), purchases of cleaning supplies, adding personal to increase the frequency of configuration of facilities to promote social distancing, etc.  Amount in (a)(2) dollars, if applicable \$0 in (a)(3) dollar	
Amount in (a)(1) institutional dollars. If applicable \$0  Explanatory Notes  Amount in (a)(2) dollars, if applicable purchases of personal protective equipment (PPE), purchases of doaning supplies, adding personnel to increase the frequency of configuration of docifiles to promote social distancing, etc.  Amount in (a)(2) dollars, if applicable \$0  Explanatory Notes  NOTE OF DESINFECTING, PERSONAL PROTECTIVE AND OTHER   Purchasing, leasing, or renting additional instructional equipment and supplies (such as laboratory equipment or computers) to reduce the number of students shared in the interpretation of the in	
Explanatory Notes  Explanatory Notes  Explanatory Notes  Explanatory Notes  Explanatory Notes  Amount in [a](2) dollars, if applicable \$0.0000 or enting additional instructional equipment and supplies (such as laboratory equipment or computers) to reduce the number of students shall equipment or supplies during a single class period and to provide time for disinfection between uses.  Amount in [a](2) dollars, if applicable \$0.0000 or enting additional instructional equipment and supplies (such as laboratory equipment or computers) to reduce the number of students shall equipment or supplies during a single class period and to provide time for disinfection between uses.  Particular in [a](2) dollars, if applicable \$0.0000 or explanatory Notes (such as laboratory equipment or computers) to reduce the number of students shall equipment or supplies during a single class period and to provide time for disinfection between uses.  Particular in [a](3) dollars, if applicable \$0.0000 or explanatory Notes (such as laboratory equipment or computers) to reduce the number of students shall equipment or supplies during a single class period and to provide time for disinfection between uses.  Particular in [a](3) dollars, if applicable \$0.0000 or explanatory Notes (such as laboratory equipment or computers) to reduce the number of students shall equipment or supplies during a single class period and to provide time for disinfection between uses.  Particular in [a](3) dollars, if applicable \$0.0000 or explanatory Notes (such as laboratory equipment or computers) to reduce the number of students shall explanatory Notes (such as laboratory equipment or computers) to reduce the number of students shall explanatory Notes (such as laboratory equipment or computers) to reduce the number of students shall explanatory equipment or supplies (such as laboratory equipment or computers) to reduce the number of students shall explanatory equipment or supplies (such as laboratory equipment or supplies (such as laboratory equipment or suppli	leaning, the
Explanatory Notes SUPPLIES FOR DESINFECTING, PERSONAL PROTECTIVE AND OTHER  Purchasing, leasing, or renting additional instructional equipment and supplies (such as laboratory equipment or computers) to reduce the number of students shall equipment or supplies during a single class period and to provide time for disinfection between uses.  **Mount in (a)(1) institutional dollars **Amount in (a)(2) dollars, if applicable **O  **Explanatory Notes **NURSING LICENSES FOR STUDENTS PRACTICES AND SIMULATORS AND EQUIPTMENT FOR LABORATORYS  **Purchasing faculty and staff training in online instruction; or paying additional funds to staff who are providing training in addition to their regular job responsibilities  **Mount in (a)(3) dollars, if applicable	leaning, the
Amount in (a)(1) institutional dollars  Explanatory Notes SUPPLIES FOR DESINFECTING, PERSONAL PROTECTIVE AND OTHER  Purchasing, leasing, or renting additional instructional equipment and supplies (such as laboratory equipment or computers) to reduce the number of students share equipment in (a)(3) dollars, if applicable  Amount in (a)(3) dollars, if applicable  Purchasing, leasing, or renting additional instructional equipment and supplies (such as laboratory equipment or computers) to reduce the number of students share equipment or supplies during a single class period and to provide time for disinfection between uses.  Amount in (a)(2) dollars, if applicable  Amount in (a)(3) dollars, if applicable  Purchasing, leasing, or renting additional instructional equipment and supplies (such as laboratory equipment or computers) to reduce the number of students share equipment or supplies during a single class period and to provide time for disinfection between uses.  Amount in (a)(2) dollars, if applicable  Amount in (a)(3) dollars, if applicable  Purchasing faculty and staff training in online instruction; or paying additional funds to staff who are providing training in addition to their regular job responsibilities amount in (a)(3) institutional dollars  Amount in (a)(3) dollars, if applicable	leaning, the
Explanatory Notes SUPPLIES FOR DESINFECTING, PERSONAL PROTECTIVE AND OTHER  Purchasing, leasing, or renting additional instructional equipment and supplies (such as laboratory equipment or computers) to reduce the number of students shall equipment or supplies during a single class period and to provide time for disinfection between uses.    Mount in (a)(1) institutional dollars   Amount in (a)(2) dollars, if applicable   Amount in (a)(3) dollars, if applicable   \$0	
Purchasing, leasing, or renting additional instructional equipment and supplies (such as laboratory equipment or computers) to reduce the number of students share equipment or supplies during a single class period and to provide time for disinfection between uses.    Amount in (a)(1) institutional dollars	
Turchasing, leasing, or renting additional instructional equipment and supplies (such as laboratory equipment or computers) to reduce the number of students share quipment or supplies during a single class period and to provide time for disinfection between uses.    Amount in (a)(1) institutional dollars   Amount in (a)(2) dollars, if applicable   Amount in (a)(3) dollars, if applicable   \$0	
NÜRSING LICENSES FOR STUDENTS PRACTICES AND SIMULATORS AND EQUIPTMENT FOR LABORATORYS  Purchasing faculty and staff training in online instruction; or paying additional funds to staff who are providing training in addition to their regular job responsibilition mount in (a)(1) institutional dollars  Amount in (a)(2) dollars, if applicable  Amount in (a)(3) dollars, if applicable	
mount in (a)(1) institutional dollars  Amount in (a)(2) dollars, if applicable  Amount in (a)(3) dollars, if applicable	
	es.
Explanatory Notes	
urchasing, leasing, or renting additional equipment or software to enable distance learning, or upgrading campus wi-fi access or extending open networks to park ublic spaces, etc.	ng lots or
mount in (a)(1) institutional dollars  Amount in (a)(2) dollars, if applicable  \$ 0 \$ 0 \$	
Explanatory Notes CREATION OF INTELLIGENCE CLASS ROOMS, BUY COMPUTERS WITH MORE TECHNOLOGY	
mplementing evidence-based practices to monitor and suppress coronavirus in accordance with public health guidelines.	
mount in (a)(1) institutional dollars  Amount in (a)(2) dollars, if applicable  \$ 0 \$ 0	
Explanatory Notes	
Conducting direct outreach to financial aid applicants about the opportunity to receive a financial aid adjustment due to the recent unemployment of a family mem	
ndependent student, or other circumstances, described in section 479A of the Higher Education Act of 1965.    Mount in (a)(1) institutional dollars	er or

Amount in (a)(1) institutional dollars \$ 3,927,998.40	Amount in (a)(2) dollars, if applicable $\$$ O	Amount in (a)(3) dollars, if applicable \$ 0	
Explanatory Notes LOSS REVENUE (TUITION, FEES AND INSTITU	JTIONAL CHARGES)		
Other Uses of (a)(1) Institutional Portion f	unds.		
Amount in (a)(1) institutional dollars \$ 769,151.00			
Explanatory Notes IMPLEMENTING PRACTICES TO SUPPRESS 0	CORONAVIRUS-ORIENTATION FOR STUDENTS-ADDEMDUM		
Other uses of (a)(2) or (a)(3) funds, if applic	cable.		
	Amount in (a)(2) dollars, if applicable \$ 0	Amount in (a)(3) dollars, if applicable \$ 0	
	* -		
Explanatory Notes	•		
Explanatory Notes  Annual Institutional Expenditures for each			
		Amount in (a)(3) dollars, if applicable \$0.00	
Annual Institutional Expenditures for each	Amount in (a)(2) dollars, if applicable \$1,211,172.00		

Lost Revenue				^
	evenue reported above came from reven in Question 3 of the HEERF Lost Revenue FAQs (March 19			
Academic Resources Estimated Amount \$ 0	Unpaid student accounts receivable or other student account debts (including tuition, fees, and institutional charges) Estimated Manuel \$3,927,998.4	Room and board Estimated Amount \$ 0	Enrollment declines, including reduced tuition, fees, and institutional charges Estimated Amount \$ 0	Supported research Estimated Amount \$ 0
Summer terms and camps Estimated Amount \$ 0	Auxiliary services sources Estimated Amount \$ 0	Cancelled Estimated Amou \$ 0	ancillary events Dis Estin Estin \$ 0	sruption of food service nated Amount
Dormitory services Estimated Amount \$ 0	Childcare services Estimated Amount \$ 0	events suc conference	h as weddings, receptions, or \$0 cs (other than facilities associated rian instruction or religious	okstore revenue nated Amount
Parking revenue Estimated Amount \$ 0	Lease revenue Estimated Amount \$ 0	Royalties Estimated Amou \$ 0	Ot Estin \$ 0	her operating revenue nated Amount
Total (a)(1) lost revenue funds \$3,927,998.40	Total (a)(2) lost revenue fun \$ 0	ds Total (a)(3) \$ 0	\$3,	TAL LOST REVENUE HEERF 927.998.40 mated amounts need to sum to amounts reported in 9b

**Enrollment - Academic** 

10) Provide the unduplicated count of students who were enrolled at least once as a degree/certificate seeking student within the reporting period and their enrollment status at the end reporting period. The three statuses (completed, withdrawn, and still enrolled) need to add up to the total number of students enrolled.

	Number of degree/certificate seeking students	Number of degree/certificate seeking students who completed a program at your institution during the reporting period	Number of degree/certificate seeking students who did not complete during the reporting period but were still enrolled at your institution (i.e., last enrollment record at the end of the reporting period is not a withdraw record)	Number of degree/certificate seeking students who did not complete and withdrew from your institution (i.e., no completion record during the reporting period and the last enrollment record at the end of the reporting period is a withdraw record)
Academic level UNDERGRADUATE STUDENTS For students in both undergraduate and graduate categories, classify as a graduate student	Number	Number	Number	Number
	4,010	1,010	1,785	1,215
Academic level GRADUATE STUDENTS For students in both undergraduate and graduate categories, classify as a graduate student	Number	Number	Number	Number
	224	77	100	47
Pell grant status (undergraduates only)  PELL GRANT RECIPIENTS  Designate the student as a Pell grant recipient if the student was a Pell grant recipient at any time within the applicable reporting period	Number	Number	Number	Number
	2,368	456	1,252	660
Pell grant status (undergraduates only)  NON-PELL GRANT RECIPIENTS  Designate the student as a Pell grant recipient if the student was a Pell grant recipient at any time within the applicable reporting period	Number	Number	Number	Number
	1,642	554	533	555
Enrollment intensity  PART-TIME For students who had multiple enrollment intensities, classify as full-time	Number	Number	Number	Number
	2,263	476	1,005	782
Enrollment intensity  FULL-TIME For students who had multiple enrollment intensities, classify as full-time	Number	Number	Number	Number
	1,971	611	880	480

## Calendar year 2020: Enrollment status for all degree/certificate seeking students •

b) Complete the following table
This table provides a historical comparison point for the current reporting period and since it is historical information it does not have to be updated on an annual basis. Institutions should submit responses in the early 2022 data collection process.

However, if institutions need more time, they can submit responses in the early 2023 data collection process.

	Number of degree/certificate seeking students enrolled during the calendar year	Number of degree/certificate seeking students who completed a program at your institution during the calendar year	Number of degree/certificate seeking students who did not complete calendar year but were still enrolled at your institution (i.e., last enrollment record at the end of the calendar year is not a withdraw record)	Number of degree/certificate seeking students who did not complete calendar year and withdrew from your institution (i.e., no completion record and the last enrollment record at the end of the calendar year is a withdraw record)
Academic level  UNDERGRADUATE STUDENTS For students in both undergraduate and graduate categories, classify as a graduate student	Number	Number	Number	Number
	4,156	1,937	825	1,394
Academic level  GRADUATE STUDENTS For students in both undergraduate and graduate categories, classify as a graduate student	Number	Number	Number	Number
	219	130	49	40
Pell grant status (undergraduates only)  PELL GRANT RECIPIENTS  Designate the student as a Pell grant recipient if the student was a Pell grant recipient at any time within the applicable reporting period	Number	Number	Number	Number
	2,434	918	644	872
Pell grant status (undergraduates only)  NON-PELL GRANT RECIPIENTS  Designate the student as a Pell grant recipient if the student was a Pell grant recipient at any time within the applicable reporting period	Number	Number	Number	Number
	1,941	1,149	230	562
Enrollment intensity  PART-TIME For students who had multiple enrollment intensities, classify as full-time	Number	Number	Number	Number
	1,901	797	340	764
Enrollment intensity  FULL-TIME For students who had multiple enrollment intensities, classify as full-time	Number	Number	Number	Number
	2,474	1,270	534	670

## Calendar year 2019: Enrollment status for all degree/certificate seeking students •

This table provides a historical comparison point for the current reporting period and since it is historical information it does not have to be updated on an annual basis. Institutions should submit responses in the early 2022 data collection process. However, if institutions need more time, they can submit responses in the early 2023 data collection process

	Number of degree/certificate seeking students enrolled during the calendar year	Number of degree/certificate seeking students who completed a program at your institution during the calendar year	Number of degree/certificate seeking students who did not complete calendar year but were still enrolled at your institution (i.e., last enrollment record at the end of the calendar year is not a withdraw record)	Number of degree/certificate seeking students who did not complete calendar year and withdrew from your institution (i.e., no completion record and the last enrollment record at the end of the calendar year is a withdraw record)
Academic level  UNDERGRADUATE STUDENTS For students in both undergraduate and graduate categories, classify as a graduate student	Number	Number	Number	Number
	4,226	2,348	408	1,470
Academic level  GRADUATE STUDENTS For students in both undergraduate and graduate categories, classify as a graduate student	Number	Number	Number	Number
	218	152	30	36
Pell grant status (undergraduates only)  PELL GRANT RECIPIENTS  Designate the student as a Pell grant recipient if the student was a Pell grant recipient at any time within the applicable reporting period	Number	Number	Number	Number
	2,872	1,449	348	1,075
Pell grant status (undergraduates only)  NON-PELL GRANT RECIPIENTS  Designate the student as a Pell grant recipient if the student was a Pell grant recipient at any time within the applicable reporting period	Number	Number	Number	Number
	1,572	1,051	90	431
Enrollment intensity  PART-TIME For students who had multiple enrollment intensities, classify as full-time	Number	Number	Number	Number
	1,788	937	140	711
Enrollment intensity <b>⑤</b> FULL-TIME For students who had multiple enrollment intensities, classify as full-time	Number	Number	Number	Number
	2,656	1,563	298	795

Enrollment - Race

10) Provide the unduplicated count of students who were enrolled at least once as a degree/certificate seeking student within the reporting period and their enrollment status at the end reporting period. The three statuses (completed, withdrawn, and still enrolled) need to add up to the total number of students enrolled.

# ${\bf Calendar\ year\ 2021: Enrollment\ status\ for\ all\ degree/certificate\ seeking\ students}$

a) Complete the following table for the applicable reporting period

	Number of degree/certificate seeking students	Number of degree/certificate seeking students who completed a program at your institution during the reporting period	Number of degree/certificate seeking students who did not complete during the reporting period but were still enrolled at your institution (i.e., last enrollment record at the end of the reporting period is not a withdraw record)	Number of degree/certificate seeking students who did not complete and withdrew from your institution (i.e., no completion record during the reporting period and the last enrollment record at the end of the reporting period is a withdraw record)
Race/ethnicity (IPEDS categories)  AMERICAN INDIAN OR ALASKA NATIVE	Number	Number	Number	Number
	O	O	O	O
Race/ethnicity (IPEDS categories)  ASIAN	Number	Number	Number	Number
	O	O	O	O
Race/ethnicity (IPEDS categories)  BLACK OR AFRICAN AMERICAN	Number	Number	Number	Number
	O	O	O	O
Race/ethnicity (IPEDS categories)  HISPANIC/LATINO	Number	Number	Number	Number
	4,234	1,087	1,885	1,262
Race/ethnicity (IPEDS categories) NATIVE HAWAIIAN OR OTHER PACIFIC ISLANDER	Number	Number	Number	Number
	O	O	O	O
Race/ethnicity (IPEDS categories)   WHITE	Number	Number	Number	Number
	O	O	O	O
Race/ethnicity (IPEDS categories)  TWO OR MORE RACES	Number	Number	Number	Number
	O	O	O	O

	Number of degree/certificate seeking students	Number of degree/certificate seeking students who completed a program at your institution during the reporting period	Number of degree/certificate seeking students who did not complete during the reporting period but were still enrolled at your institution (i.e., last enrollment record at the end of the reporting period is not a withdraw record)	Number of degree/certificate seeking students who did not complete and withdrew from your institution (i.e., no completion record during the reporting period and the last enrollment record at the end of the reporting period is a withdraw record)
Race/ethnicity (IPEDS categories)  RACE/ETHNICITY UNKNOWN	Number	Number	Number	Number
	O	O	O	O
Race/ethnicity (IPEDS categories)  NONRESIDENT ALIEN	Number	Number	Number	Number
	O	O	O	O

## Calendar year 2020: Enrollment status for all degree/certificate seeking students •

b) Complete the following table
This table provides a historical comparison point for the current reporting period and since it is historical information it does not have to be updated on an annual basis. Institutions should submit responses in the early 2022 data collection process.

However, if institutions need more time, they can submit responses in the early 2023 data collection process

	Number of degree/certificate seeking students enrolled during the calendar year	Number of degree/certificate seeking students who completed a program at your institution during the calendar year	Number of degree/certificate seeking students who did not complete calendar year but were still enrolled at your institution (i.e., last enrollment record at the end of the calendar year is not a withdraw record)	Number of degree/certificate seeking students who did not complete calendar year and withdrew from your institution (i.e., no completion record and the last enrollment record at the end of the calendar year is a withdraw record)
Race/ethnicity (IPEDS categories)  AMERICAN INDIAN OR ALASKA NATIVE	Number	Number	Number	Number
	O	O	O	O
Race/ethnicity (IPEDS categories)  ASIAN	Number	Number	Number	Number
	O	O	O	O
Race/ethnicity (IPEDS categories)  BLACK OR AFRICAN AMERICAN	Number	Number	Number	Number
	O	O	O	O
Race/ethnicity (IPEDS categories)  HISPANIC/LATINO	Number	Number	Number	Number
	4,375	2.067	874	1,434
Race/ethnicity (IPEDS categories)  NATIVE HAWAIIAN OR OTHER PACIFIC ISLANDER	Number	Number	Number	Number
	O	O	O	O
Race/ethnicity (IPEDS categories)  WHITE	Number	Number	Number	Number
	O	O	O	O
Race/ethnicity (IPEDS categories)  TWO OR MORE RACES	Number	Number	Number	Number
	O	O	O	O
Race/ethnicity (IPEDS categories)  RACE/ETHNICITY UNKNOWN	Number	Number	Number	Number
	O	O	O	O
Race/ethnicity (IPEDS categories)  NONRESIDENT ALIEN	Number	Number	Number	Number
	O	O	O	O

# Calendar year 2019: Enrollment status for all degree/certificate seeking students $oldsymbol{0}$

c) Complete the following table
This table provides a historical comparison point for the current reporting period and since it is historical information it does not have to be updated on an annual basis. Institutions should submit responses in the early 2022 data collection process.

However, if institutions need more time, they can submit responses in the early 2023 data collection process

	Number of degree/certificate seeking students enrolled during the calendar year	Number of degree/certificate seeking students who completed a program at your institution during the calendar year	Number of degree/certificate seeking students who did not complete calendar year but were still enrolled at your institution (i.e., last enrollment record at the end of the calendar year is not a withdraw record)	Number of degree/certificate seeking students who did not complete calendar year and withdrew from your institution (i.e., no completion record and the last enrollment record at the end of the calendar year is a withdraw record)
Race/ethnicity (IPEDS categories)  AMERICAN INDIAN OR ALASKA NATIVE	Number	Number	Number	Number
	O	O	O	O
Race/ethnicity (IPEDS categories)  ASIAN	Number	Number	Number	Number
	O	O	O	O
Race/ethnicity (IPEDS categories)  BLACK OR AFRICAN AMERICAN	Number	Number	Number	Number
	O	O	O	O
Race/ethnicity (IPEDS categories)  HISPANIC/LATINO	Number	Number	Number	Number
	4,444	2,500	438	1,506
Race/ethnicity (IPEDS categories)  NATIVE HAWAIIAN OR OTHER PACIFIC ISLANDER	Number	Number	Number	Number
	O	O	O	O
Race/ethnicity (IPEDS categories)   WHITE	Number	Number	Number	Number
	O	O	O	O
Race/ethnicity (IPEDS categories)  TWO OR MORE RACES	Number	Number	Number	Number
	O	O	O	O
Race/ethnicity (IPEDS categories)  RACE/ETHNICITY UNKNOWN	Number	Number	Number	Number
	O	O	O	O
Race/ethnicity (IPEDS categories) NONRESIDENT ALIEN	Number	Number	Number	Number
	O	O	O	O

Enrollment - Gender/Age

~

# FTE Positions

11) Provide the number of full-time equivalent (FTE) positions as of the listed reporting dates by IPEDS categories. (The number of FTE positions includes all staff regardless of whether the position is funded by Federal, State, local, or other funds—including instructional and non-instructional staff and contractors—and equals the sum of the number of full-time positions plus the full-time equivalent of the number of part-time positions).

# Instructional Staff

Instruction and care and a comparison of staff who are either: 1) Primarily Instruction or 2) Instruction combined with research and/or public service. The intent of the Instructional Staff category is to include all individuals whose primary occupation includes instruction at the institution.

a) Full-time equivalent (FTE) positions as of November 1, 2018

b) Full-time equivalent (FTE) positions as of November 1, 2019

82

c) Full-time equivalent (FTE) positions as of November 1, 2020

78

d) Full-time equivalent (FTE) positions as of November 1, 2021

95

### Non-Instructional Staff

a) Full-time equivalent (FTE) positions as of November 1, 2018

246

b) Full-time equivalent (FTE) positions as of November 1, 2019

246

c) Full-time equivalent (FTE) positions as of November 1, 2020

269

d) Full-time equivalent (FTE) positions as of November 1, 2021

272

Accreditor Approval